

SECTION 'A'

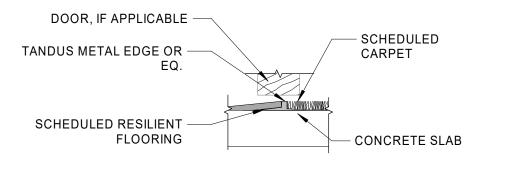
2 DETAIL @ EXISTING SUNSHADE

A131 3" = 1'-0"

MEDIUM COLLAB SI OFFICE 7 SI OFFICE 6 210A 221-A CPT2 CPT1 CPT1 EXISTING FINISHES TO REMAIN BREAK [⊥]VWC1 RESOURCE -SOFFIT -SISTORAGE STORAGE RESOURCE 210 PL1,SD RB1 SCONC SCONC RB1 CPT1,3 VWC2 \square ON \square SOFFIT -(ALT 05) BREAKROOM SI OFFICE 5 SI OFFICE 4 SIADMIN MEETING SGA SUITE 210B 214B − P1 RB1 RB1 RB1 RB1 RB1 RB1 CPT1 CPT1 CPT2 CPT1 CPT3 CPTI/ CPT1 LVT1 CORRIDOR CPT3 RELOCATED MAILBOXES LCPT1 SGA OFFICE SGA OFFICE SI OFFICE 2 SI OFFICE 3 OFFICE EA OFFICE 214D 220B 214C COLLAB 210C RB1 RB1 RB1 RB1 RB1 CPT1 CPT1 CPT1 CPT1 CPT1 RB1 CPT2 L&CE OFFICE 3 OFFICE 2 GRADS BSU OFFICE OFFICE 4 215A CPT1 CPT1 CPT1 CPT1 210D CPT1 RB1 CPT2 L&CE DIR OFFICE 1

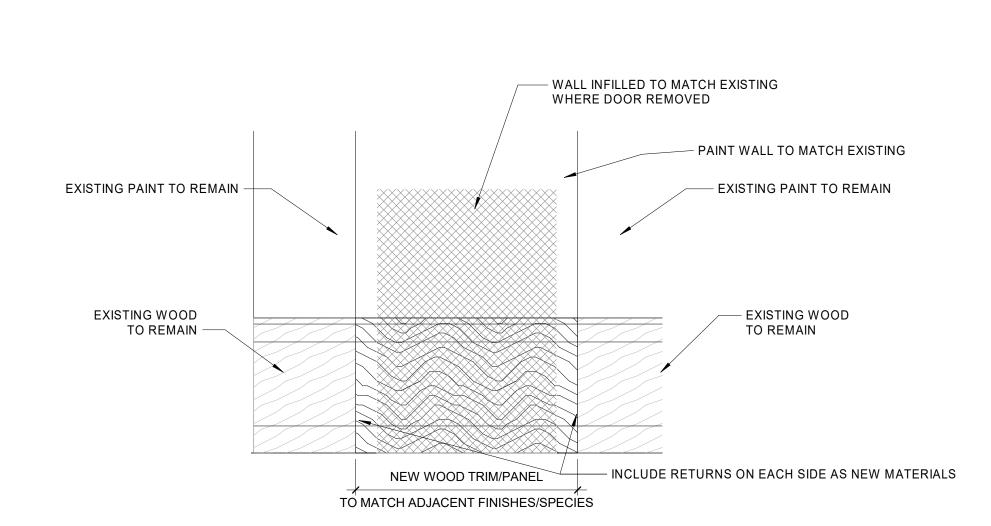
1 Level 2 - FINISH PLAN

A131 1/8" = 1'-0"

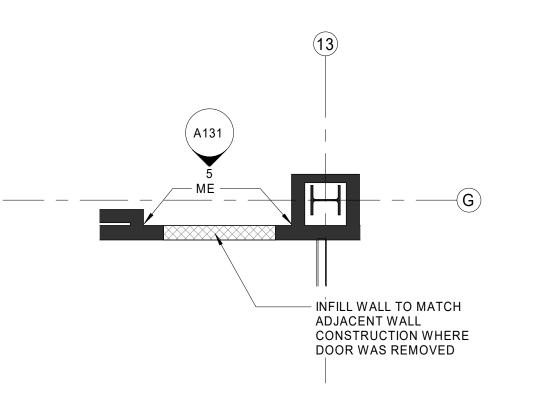


3 FLOOR TRANSITION - CARPET TO RESILIENT TILE A131 3" = 1'-0"

NOTE: USE WHEN LVT IS NOT 5MM; OTHERWISE, NO TRANSITION REQUIRED



5 ELEVATION CORRIDOR A131 3/8" = 1'-0"



4 ENLARGED CORRIDOR PLAN A131 1/4" = 1'-0"

BASIS OF DESIGN KEY MANUFACTURER **MODEL NUMBER** MARS 2' X 2' X 3/4" 88185; 15/16" WHITE GRID APC3 TURF DESIGN SLICE B2 GREEN14; FELT WITH BLACK 360 PAINTED 15/16" GRID CG1 RE-USE EXISTING/ NEW TO FULL HEIGHT; PAINT TO MATCH ADJACENT WALL CPT1 MILLIKEN EDGE LIT: CUSTOM: ASHLAR CPT2 MILLIKEN EDGE LIT;CUSTOM; ASHLAR CPT3 MILLIKEN EDGE LIT; CUSTOM, ASHLAR CWT1 DALTILE 0115 EMERALD LVT1 INTERFACE BRUSHED LINES, GRAPHITE P1 SHERWIN WILLIAMS SW7065 ARGOS DEEP TINT ACCENT DEEP TINT ACCENT PL1 FORMICA WHITE 945-MC, MICRO DOT PL2 WILSONART FUSION MAPLE 7909-60 RB1 ROPPE 123 CHARCOAL SDS1 WILSONART GREY LACE 9224SS SDS2 LG HAUSYS HI MACS VF1 NATIONAL LEVEL DIGITAL; FROSTED FILM TO MATCH VWC1 PATTERN (ADD ALTERNATE 05) VWC1 NATIONAL LEVEL DIGITAL WALLCOVERING; HIGH TIDE SALSA BASIS OF DESIGN- RECOLORED (ADD ALTERNATE 05) VWC2 NATIONAL LEVEL DIGITAL WALLCOVERING; WORD PLAY BUBBLE CORNFLOWER BASIS OF DESIGN - RECOLORED (ADD ALTERNATE 05) WD1 TBD MATCH EXISTING SPECIES AND STAIN; SUBMIT SAMPLES FOR APPROVAL

FINISH ABBREVIATIONS

WDB1 MILLWORKER

MARK	MATERIAL
	T
APC	ACOUSTIC PANEL CEILING
AWP	ACOUSTIC WALL PANEL
CPT	CARPET TILE
CUR	CURTAIN
CWT	CERAMIC WALL TILE
EP	EXPOY PAINT
ES	EXPOSED STRUCTURE
FRP	FIBERGLASS REINFORCED PANEL
LVT	LUXURY VINYL TILE
MTH	MARBLE THRESHOLD
Р	PAINT
PFT	PORCELAIN FLOOR TILE
PL	PLASTIC LAMINATE
PTB	PORCELAIN TILE BASE
PWT	PORCELAIN WALL TILE
RB	RESILIENT BASE
RSF	RESILIENT SHEET FLOOR
SCONC	SEALED CONCRETE
SDS	SOLID SURFACE
STCONC	STAINED CONCRETE
TP	TOILET PARTITION
VWC	VINYL WALLCOVERING
WD	WOOD DOOR
WDB	WOOD BASE
WDC	WOOD CEILING
WDS	WOOD SCREEN
WO	WALK OFF CARPET
WT	WINDOW TREATMENT

MATCH EXISTING SPECIES AND STAIN AND SIZE; SUBMIT SAMPLES FOR APPROVAL

GENERAL NOTES - FINISHES

- A. CONTRACTOR SHALL PROVIDE ALL INTERIOR FINISHES AS SPECIFIED HEREIN. LITTLE DIVERSIFIED ARCHITECTURAL CONSULTING SHALL BE NOTIFIED OF ANY DISCREPANCIES OR OMISSIONS PRIOR TO PROCEEDING WITH WORK.
- B. ALL INTERIOR FINISHES SHALL HAVE A CLASS A FLAME SPREAD C. CONTRACTOR SHALL BE SOLELY RESPONSIBLE FOR THE ACCURACY OF HIS MEASUREMENTS AND TOTAL YARDAGE REQUIREMENTS TO BE FURNISHED. NO REQUESTS FOR MATERIALS OR INSTALLATION EXTRAS WILL BE CONSIDERED DUE TO MEASUREMENT OR TAKEOFF ERRORS BY CONTRACTOR. REFER TO ARCH. PLAN A101 FOR ALL
- D. VARIATIONS IN FLOOR LEVEL IN EXCESS OF 1" FOR EVERY 10'-0" SHALL BE LEVELED BY CONTRACTOR. LEVELING SHALL BE COMPLETED WITH FLOOR READY TO RECEIVE NEW FINISHES AS SPECIFIED. CONTRACTOR SHALL VERIFY SLAB CONDITION PRIOR TO BID SUBMISSION.
- E. ALL MISCELLANEOUS GRILLES, PLATES, OR OTHER DEVICES SHALL BE PAINTED TO MATCH THE WALL OR CEILING IN WHICH THEY ARE

REPAIRED BY CONTRACTOR INVOLVED AT HIS COST WITH NO COST

ITEMS REMOVED, COLUMNS, SOFFITS, ETC. TO BE READY FOR PAINT.

- F. UNLESS OTHERWISE NOTED PROVIDE MINIMUM 3-COAT PAINT SYSTEMS AS SPECIFIED FOR EACH SUBSTRATE; REFER TO FINISH PLAN FOR COLORS AND SHEENS. G. ALL NEW AND EXISTING FINISHES SCHEDULED TO REMAIN SHALL BE PROTECTED DURING CONSTRUCTION. ANY DAMAGE SHALL BE
- TO OWNER. H. CLEAN HVAC DIFFUSERS, DRAPERY POCKETS, FIRE EXTINGUISHER CABINET, AND SPEAKER GRILLS. DO NOT PAINT EQUIPMENT, UNLESS OTHERWISE NOTED. I. PATCH & SAND ALL EXISTING WALLS THAT WERE DAMAGED OR HAD

ROOM TAG LEGEND

Room name 101 Wall Finish Base Finish Floor Finish This is a sample comment

ALTERNATES

ALTERNATE NO. 1 - DOOR SIDE LITES AND TRANSOMS a. BASE BID: DOORS SHALL NOT HAVE SIDE LITES AND TRANSOMS b. ALTERNATE BID: SIDE LITES AND TRANSOMS AT ALL DOORS AS INDICATED ON DOOR SCHEDULE ALTERNATE NO. 2 - ACOUSTIC CEILING (APC2)

a. BASE BID: NO ACOUSTIC CEILING (APC2) IN BREAK/RESOURCE 210A b. ALTERNATE BID: ACOUSTIC CEILING (APC2) IN BREAK/RESOURCE 210A ALTERNATE NO. 3 - NEW SINK IN BREAK/ WORK ROOM 216 a. BASE BID: NO NEW SINK IN BREAK/ WORK ROOM 216

b. ALTERNATE BID: INSTALL SINK AT BREAK/ WORK ROOM 216 (SINGLE BOWL TO MATCH RESOURCE AREA), INCLUDE 48"W SINK BASE CABINET IN LIEU OF (2) 24" W CABINETS ALTERNATÈ NO. 4: OWNER PREFERRED ALTERNATE: PROVIDE OWNER PREFERRED

CAMPUS STANDARD HARDWARE ALTERNATE AS SPECIFIED IN SECTION 08 71 00 "DOOR HARDWARE" AND AS FOLLOWS: 1. LOCKS AND CYLINDERS: SCHLAGE. 2. EXIT DEVICES: VON DUPRIN. DOOR CLOSERS: LCN. ALTERNATE NO. 5 - VINYL WALL COVERING (VWC1 AND VWC2) AND VINYL FILM (VF1)

a. BASE BID: NO VINYL WALL COVERING (VWC1 AND VWC2) IN RESOURCE 210 ON BULKHEAD AND NO VINYL FILM (VF1) ON DEMOUNTABLES (DEMOUNTABLES ARE IN FF&E SCOPE) b. ALTERNATE BID: VINYL WALL COVERING (VWC1 AND VWC2) IN RESOURCE 210 ON BULKHEAD AND VINYL FILM (VF1) ON DEMOUNTABLES

(DEMOUNTABLES ARE IN FF&E SCOPE) ALTERNATÈ NO. 6 - CWT1 BACKSPLASH IN BREAK/WORK ROOM 216 a BASE BID: NO CWT1 BACKSPLASH IN BREAK/WORK ROOM 216 b. ALTERNATE BID: CWT/1 BACKSPLASH IN BREAK/WORK ROOM 216 ALTERNATE NO. 7 - OWNER PREFERRED ALTERNATE: PROVIDE OWNER PREFERRED

TILE CARPETING ALTERNATE AS SPECIFIED IN SECTION 09 68 13 'TILE CARPETING' AND 1. TILE CARPETING MANUFACTURER: MILLIKEN & COMPANY ALTERNATE NO. 8 - OWNER PREFERRED ALTERNATE: PROVIDE OWNER PREFERRED CAMPUS STANDARD HVAC CONTROLS ALTERNATE AS FOLLOWS: 1. HVAC CONTROLS: LON, AND BACNET

www.littleonline.com This drawing and the design shown are the

property of Little Diversified Architectural Consulting. The reproduction, copying or other use of this drawing without their written consent is prohibited and any infringement will be subject to legal action. ______ (c) Little 2019—

615 South College Street Charlotte, NC 28202 T: 704.525.6350

8801 J.M. Keynes Drive, Ste. 240 Charlotte, NC 28262 704/376-7072 (License No. C-0503)







BID SET

04/03/20 1 Addendum 01 04/14/20 2 Addendum 02

PRINCIPAL IN CHARGE

PROJECT MANAGER

UNCC-SGO RENOVATIONS

SCO PROJECT #18-18336-01A 113-1001-00

FINISH FLOOR PLAN

A131